

Values and Behaviour

Year 1 Curriculum Evening




Our Values



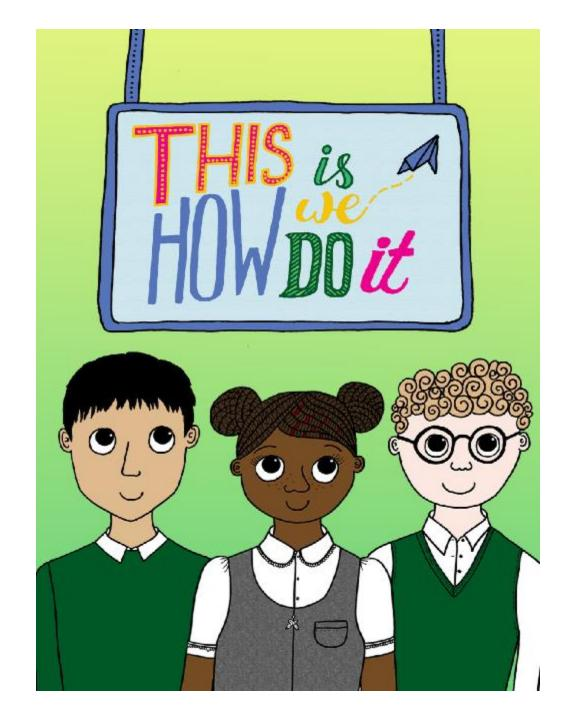
- Respect
- Happiness
- Trust
- Simplicity
- Responsibility
- Care
- Co-operation
- Love
- Peace
- Thoughtfulness
- Quality

- Belonging
- Friendship
- Understanding
- Appreciation
- Confidence
- Unity
- Hope
- Fairness
- Honesty
- Freedom
- Courage









Who can remember our 3 rules?



Our rules are here to help us.

They make sure our school is a lovely place for all of us.





Our principles



We have a positive and predictable approach to behaviour management where we:

- ✓ Deliberately and persistently catch children doing the right thing and praise them in front of others.
- ✓ Know the children well and develop positive, emotionally rich relationships with all children.
- ✓ Demonstrate calm and consistent adult behaviour.
- ✓ Demonstrate unconditional care and compassion.
- ✓ Use the language of values and rules consistently.

Our expectations



Good behaviour doesn't just happen.

We have clear routines and expectations so the adults and children know what is expected of them at:

- When coming into school.
- Tidying up
- Sitting on the carpet
- Putting coats on
- Home time
- Lunch time

Expectations are introduced and then revisited regularly through class discussions, assemblies and at opportune times throughout the day so that they become routine.





We are all part of a colour team and earn team points for things such as:


- . Great ficting up
- Being height?
 Being ready quickly

Year 2 School Council take it in turns to collect the feam points from all of the classes on friday mornings and we announce the winning team in assembly. You can one see the folials on the school westelle.

have are given when an adult span exceptional



Values certificates
Essain hait term we have a special values assembly and 2 children from each order are awarded with a tificate for showing their espires.



Head Teacher's award

Your traceher may send you to see Art. Mooney if you have done some amoring work that you and your feacher are ready proud of.



Birthday stickers

We designate birthday's in our assembly on Turnstoys, if it is your bertidoy during that week you get a special stocks and we sing our special



Past cards home

You may receive a special postcard from your tracher. These are very special and only & are arded each year!



Star Wilters and Mathematicians

Each half term 3 children from each class are chosen for their active/smeats in matte or writing

Singer of the week

2 children are chosen from each class and awarded a sticker at the end of our singing.



What if rules aren't followed-Time in not time out



- Discrete
- Be clear about what we are expecting
- Reminders
- Time with the adult to talk through the behaviour and what they could do next time.
- Individual behaviour plans
- You will be informed by your child's class teacher if there are concerns about your child's behaviour.



English in Year 1

Year 1 Curriculum Evening



Curriculum 2014



- Spoken Language
- Reading
- Writing



Spoken Language



- Role Play and drama
- Values Circle
- Retelling stories
- Small World
- Class discussions
- Story times
- Language for thinking







Reading - decoding



- A new phonics programme from 2021.
- Focus on being relentless on supporting children to be able to read. Rigour for all children to make sure that they can master key skills.
- Recognise graphemes, learn to blend and segment for spelling. Daily phonics teaching for 20-25mins.
- Additional keep-up and catch-up for children to fill gaps.
- Moving systematically on from Reception to being able to read more ways of representing each sound.



Reading – decoding (2)



Grow the code grapheme mat						Phase $2, 3$ and 5			
S	B	K	h	95	4	No.	6		1
S	t	р	n	m	d	g	С	r	h
SS	tt	рp	nn	mm	dd	99	k	rr	
С			kn	mb			ck	wr	
se			gn				cc		
ce							ch		
st									
sc									
8	f	9	ĵ	*			9		A.
b	f	l	i	V	w	х	y	z	qu
bb	ff	ll	g	VV	wh		,	ZZ	•
	ph	le	dge	ve				S	
	•	al	ge					se	
			٠					ze	
4	*	de	O		2	0	J.		1
ch	sh	th	ng	nk	а	е	i	0	u
tch	ch		,			ea	y	а	о-е
ture	ti								ou
	ssi								
	si								
	ci								

Grow	the co	de gra	Phase 2 , 3 and 5				
P				1	yoo	1	
ai	ee	igh	oa	©00		00	ar
ay	ea	ie	0	ue	ue	u*	a*
a	е	i	о-е	u-e	u	oul	al*
а-е	е-е	i-e	ou	ew	u-e		
eigh	y	y	oe	ou	ew		
aigh	ey		ow	ui			
ey							
ea							
164			大学 来	S S S		zh	
or	ur	ow	oi	ear	air		
aw	er	ou	oy	ere	are	su	
au	ir			eer	ere	si	
aur	or				ear		
oor							
al							
а							
oar							
ore							
*depending on reg	gional accent						

^{*}depending on regional accer

How to help at home



https://www.littlewandlelettersandsounds.org.uk/resources/for-parents/



View basket

Log out

My Letters and Sounds ▼ For parents Shop My account Contact us

For parents



The resources on this page will help you support your child with saying their sounds and writing their letters. There are also some useful videos so you can see how they are taught at school and feel confident about supporting their reading at home. Find our full Reception and Year 1 teaching programme overview here to see what your child will learn and when.

Note: Member schools wanting to share content with parents should share the link to this page. While some of the same content appears in the Engaging parents section in the logged in area of the website, the content on the Engaging parents page can only be viewed by members.

Support for phonics

How we teach

Support for reading

How to help at home (2)



SEARCH





TRANSLATE | GOVERNORS LOGIN | PTA LOGIN |



Learning for Life Curriculum + Curriculum Resources Maths Resources Reading Resources Phonics and Spelling Resources

PHONICS AND SPELLING RESOURCES



Comprehension



- Children hear a range of stories every day.
- Range of fiction, non-fiction and poetry. Oatlands Reading Curriculum.
- Worked on during reading practice.
- Predict, retell, sequence, clarify, ask questions, give preferences and express opinions.



Reading Practice



- Children will read x2/3 per week in school. Books matched to phonic knowledge. Children aiming to be 90% fluent by Phase 4 all other words decodable. Children are practising phonic skills in context.
- Each session will have a different focus decoding, prosody and comprehension.
- In each session, we work on phonics knowledge linked to their book.
- The children will bring home a book towards the end of the week to return on a Monday.
- They will also bring home a book from the class library to share together.

Writing



- Writing is a very complex process.
- Children need to become fluent in a number of areas.
- Focus is on accurate secretarial skills. Dictation of sentences until children are secure in these basics.



Spelling



- Children segment in phonics lessons to spell words containing the 40+ phonemes taught.
- Common exception words are taught systematically throughout the year. These are shared with parents each week.
- Days of the week.
- How some prefixes and suffixes are used.

Handwriting




- Taught throughout the week in class.
- Use a scheme called Penpals.
- Children work on whiteboards and in handwriting booklets each week. Progression is shared in the handouts.
- Start to join in the summer term.



Composition



- Initially use texts to inspire and support children in their enhanced provision.
- Use Talk for Writing as a basis for developing story language.
- If you can't say it, you can't write it.



Vocabulary, grammar and punctuation



- Every writing topic has specific vocabulary that is taught.
- Punctuation including full stops, capital letters, spaces, exclamation marks, question marks.
- Use 'and' to join ideas.



What can help at home



- Read with your child. Listen to them read but also read to them, discussing the text and vocabulary.
- Practise the spellings we send home. Use the games in the spelling booklet for ideas.
- Support your child with any phonemes they don't know using resources on website.
- Use the sound mats and list of tricky words to support your child when writing at home.



Maths in Year 1

Year 1 Curriculum Evening



How we teach Maths in Year 1



- Daily whole class teacher-led maths input
- Increasing number of adult-led small group tasks as the year progresses.
- Access to maths within the continuous/enhanced provision - allows for children to revisit prior learning.
- We use concrete resources throughout the year, this allows for children to see a physical representation of what they are doing.





Aims of the Maths Curriculum



- For children:
 - to become fluent;
 - to be able to reason mathematically;
 - to solve problems.

National Curriculum 2014



Number

- Number and place Value
- Addition and subtraction
- Multiplication and division
- Fractions




Geometry

- Properties of shape
- Position and direction










How you can help at home




- Maths at home doesn't have to be formal and written down.
- Encourage the use of maths in everyday life.
- Ask maths related questions when playing.
- Use maths related terminology within conversations about numbers.
- Play games involving maths.

Additional Resources













Foundation Subjects

Year 1 Curriculum Evening





What are the Foundation Subjects?



- Generally, in the afternoons in Year 1 we focus on Foundation Subjects. Some of these are taught every week, and others are taught in blocks.
- Our foundation subjects are Science, Art, Computing, DT, Geography, History, Music, PE, PSHE and RE.
- In most subjects we follow the National Curriculum. In PSHE we follow the PSHE statutory guidance alongside our values curriculum and in RE we use the locally-agreed syllabus (Surrey SACRE).

Science



- Science has two strands working scientifically and scientific knowledge.
- Through our topics, children will carry out tests with support, using scientific language. Practical investigations will encourage noticing of patterns and observing changes.

Topics

- Materials identify, describe properties, compare, investigate (waterproofing)
- Ourselves parts of the body, senses.
- Animals animal groups, animal diets, comparing and classifying.
- Plants identifying and describing common trees and flowering plants
- Seasons observing and recording changes
- Visits Life Base (our bodies)



Art

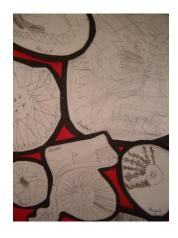


- Self Portraits
- Andy Goldsworthy natural resources
- Wheel Printing (link to Brooklands/History)
- Artists Frida Kahlo, Andy Warhol, Andy Goldsworthy, Kandinsky









DT (Design and Technology)



Kites (joining/choosing appropriate materials)

Wheeled Vehicle (linked to Brooklands Museum visit and History)

- Sewing and Embellishing felt minibeasts toys
- Cooking-Wednesday morning 9am-10.30am



Geography



Locational Knowledge

• - Continents, Oceans

Place Knowledge

Oatlands – what is our local area like?

Human and Physical features

- beach, forest, mountain
- city, factory, shop

Geographical Skills

- Map work
- Compass
- Aerial photographs
- Field work

Weather

• Seasons, types of weather, forecasting, equipment



History



Explore historical sources, changes, chronology and develop enquiry skills through different topics.

Toys

How toys have changes in living memory

History of Flight

- Brooklands Museum trip
- Wright Brothers
- Amy Johnson

Moon travel

- Katherine Johnson, Dorothy Vaughan, Mary Jackson
- Neil Armstrong
- Workshop all about space!



Music



"Charanga" online music scheme:

- Singing
- Listening
- Composing
- Musicianship pulse, beat, pitch





PSHE (Personal, Social, Health & Economic Education)



Based around:

- Values
- Families and friendships
- Respectful Relationships (incl. bullying)
- Keeping Safe (including online)
- Financial education



• Taught in weekly lessons/circle times as well as through story times and cross-curricular.

PE (Physical Education)



<u>Gymnastics</u> – travelling, rolling, jumping <u>Dance</u> / Drumba

Yoga

Outdoor Games - Coaches

- Ball skills
- Football
- Tennis
- Athletics

Sports Day



RE (Religious Education)



Follow Surrey Agreed Syllabus (SACRE) which publish curriculum for Surrey Schools. Reviewed every 5 years, new syllabus last year.

Christianity(1.5 terms)

- Features of a church visit to St Mary's, Oatlands.
- Why do Christians call God Creator?
- What is the nativity and why is it important to Christians?
- What do Christians learn from the stories of Jesus?

Islam (half a term)

- What is important for Muslim families? What are the five Pillars of Islam?
- Visit to Shah Jahan Mosque, Woking

Judaism - The Torah (half a term)

- What is the Torah and why is it important to Jewish families?

Thematic Unit (half a term)

Why do people tell stories?





Transition and Online Safety Year 1 Curriculum Evening

Enhanced Provision (EP)













Continuous Provision (CP)

















Transition from Reception to Year 1



- Week 1 & 2 Whole class inputs for English, Maths and Science, PSHE Continuous (CP) and Enhanced Provision (EP)- all adults supporting. Phonics assessments.
- Week 3-7 Whole class inputs, PE gym, outdoor Coaches, Music, Computing, History, Art adult led activities (4-6 children) based on input 1 adult supporting CP & EP. Morning playtime with Y2. Start reading groups.
- Next step is 2 adult led activities for Maths and English (6-8 children each group) 15 children on independent CP&EP (Usually after half term) Foundation subjects taught with whole class inputs and adult led activities throughout afternoon.
- Next step is all 30 children working at tables 2 adults led tables (8 children each group) 2 tables independent activity linked to input. (Usually after Christmas).
- By the end of the year all 30 children working at the same time at the same but differentiated activity for Maths and English adult support is rotated throughout the week. Foundation subjects are taught whole class and CP&EP accessible for 2-3 afternoons each week.

Online Safety



Sid's Top Tips



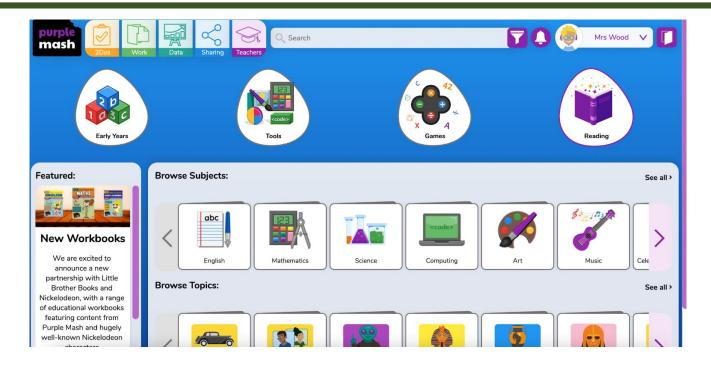






Purple Mash





Username: first name and last name initial.

Password: You will be sent home a 4 digit code

https://www.purplemash.com/sch/oatlands-kt13





- See photographs of the children's activities at school.
- Reminders from teachers.
- Children learn to upload photos of work in class.

iPads





30 pupil iPads